

# EEMB CO., LTD

# **Polymer Li-ion Battery**

# Specification

Model: LP652730

Capacity:

500mAh

Prepared	Checked	Approved

### Customer:

Customer Approval (Cu	ustomer confirmation)	:
Signature	Checked	Approved

Address: Room ABCD,25/F, Block A, Fortune Plaza, NO.7060 Shennan Road Shenzhen, China Postal code: 518040

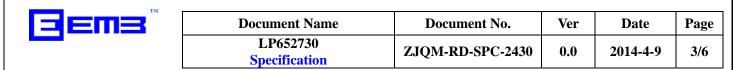
Phone: 0086-755-83022275

FAX: 0086-755-83021966

http://www.eemb.com

		TM

		Document Name	Document No.	Ver	Date
		LP652730 Specification	ZJQM-RD-SPC-2430	0.0	2014-4-9
		C	atalog		
Chapter	Content				
0	Catalog				
l	Scope				
2	Product Basic (	Characteristics			
2.1	Model				
2.2	Capacity				
2.3	Nominal Voltag	ge			
2.4	Weight				
2.5	Internal Impeda	ance			
2.6	Dimension				
2.7	Charge				
2.8	Discharge				
2.9	Operation Temp	perature			
2.10	Storage Temper	rature			
2.11	Storage Relativ	ve Humidity			
3	Shape and Dim	ensions			
Ļ	Appearance				
i	Specification				
5.1	Electrical Char	acteristics			
5.1.1	1C <sub>5</sub> A rate disch	harge capacity			
5.1.2	High temp. disc	charge capacity			
5.1.3	Low temp. disc	charge capacity			
5.1.4	Cycle Life				
5.1.5	Capacity Reten	tion			
5.2	Acclimatization	n Characteristics			
5.2.1	High Temp. and	d High Humidity			
5.2.2	Vibration				
5.2.3	Drop				
5.2.4	Low-pressure				
5.3	Safety Characte	eristics			
5.3.1	Overcharge				
5.3.2	Short-Circuit				
5.3.3					
5.3.4	Temperature C	ycle			
6		ent Voltage			
7	Shelf Life				



#### 1. Scope

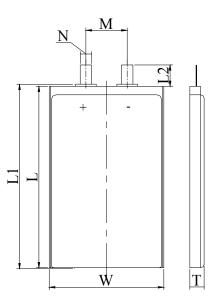
This product specification defines the requirements of the rechargeable polymer lithium-ion battery supplied to the customer by EEMB Co., Ltd..

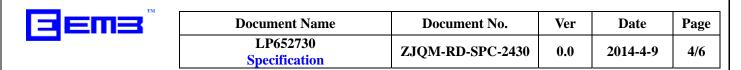
#### 2. Product Basic Characteristics

No.	Item		Characteristi	ics	Remark
2.1		Model	LP652730		
2.2	Compatitu	Nominal Capacity	500	mAh	0.2C <sub>5</sub> A
2.2	Capacity	Minimum	450	mAh	0.2C <sub>5</sub> A
2.3	Nom	ninal Voltage	3.7	V	
2.4		Weight	Approx.10	g	
2.5	Intern	al Impedance	≤ 120	$m\Omega$	AC 1KHz
		Length	≤ 31	mm	
2.6	Dimension	Width	≤ 27.5	mm	
		Thickness	$\leq$ 6.8	mm	
		Maximum Current	500	mAh	1.0C <sub>5</sub> A (CC&CV)
2.7	Charge	Limited Voltage	4.200±0.020	V	
		End-of Current	10	mA	
		Maximum Current	1000	mA	2.0C <sub>5</sub> A
2.8	Discharge	Maximum Pulse Current	2000	mA	Pulse duration: 5S
		End Voltage	2.75±0.005	V	
2.9	Operation	Charge	$0 \sim 45$	°C	
4.7	Temperature	Discharge	-20 ~ +60	°C	
	Storage	1 month	-20 ~ +60	°C	
2.10	Storage Temperature	3 month	-20 ~ +45	°C	
	Temperature	12 month	-20 ~ +25	°C	
2.11	Storage R	elative Humidity	65±20	%	

#### 3. Shape and Dimensions (Unit: mm)

Item	Specification
Т	Max6.8
W	Max27.5
L	Max31
L1	Max32
L2	10±1
М	13±1
N	3±0.5





#### 4. Appearance

It shall be free from any defects such as remarkable scratches, breaks, cracks, discoloration, leakage, or middle deformation.

#### 5. Specification

## **5.1 Electrical Characteristics**

No.	Item	Criteria	Test Instructions
5.1.1	1C <sub>5</sub> A rate discharge capacity	Discharge Time≥57min	Full charge at $20\pm5$ °C, rest for 30 min, then discharge at the same temperature with $1.0C_5A$ to $2.75V$ .
5.1.2	High temp. discharge capacity	Discharge Time≥54min	Full charge at $20\pm5^{\circ}$ C, store at $55\pm2^{\circ}$ C for 2h, then discharge at the same temperature with $1.0C_5$ A to 2.75V.
5.1.3	Low temp. discharge capacity	Discharge Time≥4.25h	Full charge at $20\pm5^{\circ}$ C, store at $-10^{\circ}$ C $\pm2^{\circ}$ C for 16h~24h, then discharge at the same temperature with $0.2C_5$ A to $3.0V$
5.1.4	Cycle Life	≥500 Cycles (0.5C₅A) ≥800 Cycles (0.2C₅A)	After full charge, rest for 10 min, then discharge at constant current to 2.75V, rest for 10 minutes. Repeat above steps until the two consecutive cycles of discharge time is less than the regulated time. (500 cycles≥96min,800 cycles≥240min)
5.1.5	Capacity Retention	Discharge Time≥4.5 h	After full charge, store at $20\pm5$ °C for 28 days. Then discharge with $0.2C_5A$ to $2.75V$

#### **5.2 Acclimatization Characteristics**

No.	Item	Criteria	Test Instructions
5.2.1	High Temp. and High Humidity	no fire or explosion;	After full charge, store at $40^{\circ}C\pm 2^{\circ}C(90\%-95\%RH)$ for 48h. After test, place at $20^{\circ}C\pm 5^{\circ}C$ for 2h and then discharge with $1C_5A$ to end-voltage
5.2.2	Vibration	No deformation, leakage, no fire or explosion; Battery Voltage≥3.6V	Batteries are vibrated 30 min in three mutually perpendicular directions with amplitude of 0.38mm (10~30Hz) or 0.19mm (30~55Hz) and the scanning rate of 1oct per min
5.2.3	Drop	No leakage, no fire or explosion; Discharge Time>51 min	Batteries are dropped onto a hard board with the thickness of $18\sim20$ mm from at least 1meter height. Drop the batteries from six different directions and discharge them at $1C_5A$ to end-voltage.
5.2.4	Low-pressure	No leakage no fire or	Put the batteries in a sealed vacuum and reduce internal pressure gradually to lower than 11.6 kpa. Keep for 6h



Document Name	Document No.	Ver	Date	Page
LP652730 Specification	ZJQM-RD-SPC-2430	0.0	2014-4-9	5/6

## 5.3 Safety Characteristics

No.	Item	Criteria	Test Instructions
			Put the batteries with thermocouple into the ventilation
			cabinet. Connect the polarities to constant voltage and
5.3.1	Overcharge	No fire or explosion	adjust the current to 3 $C_5A$ , voltage to 4.8V. Charged the
			cells at 3C <sub>5</sub> A current 20 $\pm$ 5°C with a voltage limit of
			4.8V and Current approach 0 A.
			Put the batteries with thermocouple into the ventilation
		No fire or explosion;	cabinet. Batteries are short-circuited by connecting the
5.3.2	Short-Circuit	The maximum Temperature:	positive and negative terminals for 1h with a resistance
		150℃	load of $100m\Omega$ . Watch the changes of temperature. Test
			the temperature of the batteries until it drops to $10^{\circ}$ C.
			Cell is heated in a circulating air oven at a rate of
5.3.3	Heating	No fire or explosion	$(5\pm2)^{\circ}$ per minute to $130\pm2^{\circ}$ , and then placed for 30
			minutes at 130±2°C
			After full charge , place the battery in the temperature
			control box of $20\pm5^{\circ}$ C, do the following steps:
	T I		(1)Put the battery into test chamber of $75^{\circ}C\pm 2^{\circ}C$ and keep
5.3.4	5.3.4 Temperature	No leakage, no fire or	for 6h.
	cycle	explosion	(2)Lower the temperature to $-40\pm2$ °C and keep for 6h
			(3)Temperature conversion time is no longer than 30 min
			(4)Repeat the above three steps for 10 cycles.
		specified, all tests stated in this Humidity: $25\% \sim 85\%$ .	specification are conducted at the following conditions:

6. Battery shipment voltage: 3.83~3.9V

# 7. Shelf Life: One year warranty after the date of production

#### 8. Matters needing attention

Strictly observes the following needing attention. EEMB will not be responsible for any accident occurred by handling outside of the precautions in this specification.

# ! Danger

- Strictly prohibits heat or throw cell into fire.
- Strictly prohibits throw and wet cell in liquid such as water, gasoline or drink etc.
- Strictly prohibits use leave cell close to fire or inside of a car where temperature may be above 60°C. Also do not charge / discharge in such conditions.
- Strictly prohibits put batteries in your pockets or a bag together with metal objects such as necklaces. Hairpins, coins, or screws. Do not store or transportation batteries with such objects.
- Strictly prohibits short circuit the (+) and (-) terminals with other metals.
- Do not place Cell in a device with the (+) and (-) in the wrong way around.
- Strictly prohibits pierce Cell with a sharp object such as a needle.
- Strictly prohibits disassemble or modify the cell.

TM					
JEMB	Document Name	Document No.	Ver	Date	Page
	LP652730	ZJQM-RD-SPC-2430	0.0	2014-4-9	6/6
	Specification	LJQWI-KD-SI C-2430	0.0	2014-4-9	0/0

- Strictly prohibits welding a cell directly.
- Do not use a Cell with serious scar or deformation.
- Thoroughly read the user's manual before use, inaccurate handling of lithium ion rechargeable cell may cause leakage, heat, smoke, an explosion, or fire, capacity decreasing.

# ! Warning

- Strictly prohibits put cell into a microware oven, dryer, or high-pressure container.
- Strictly prohibits use cell with dry cells and other primary batteries, or new and old battery or batteries of a different package, type, or brand.
- Stop charging the Cell if charging is not completed within the specified time.
- Stop using the Cell if abnormal heat, odor, discoloration, deformation or abnormal condition is detected during use, charge, or storage.
- Keep away from fire immediately when leakage or foul odor is detected.
- If liquid leaks onto your skin or clothes, wash well with fresh water immediately.
- If liquid leaking from the Cell gets into your eyes, do not rub your eyes. Wash them well with clean edible oil and go to see a doctor immediately.

# ! Caution

- Before using the Cell, be sure to read the user's manual and cautions on handling thoroughly.
- Charging with specific charger according to product specification. Charge with CC/CV method. Strictly prohibits revered charging. Connect cell reverse will not charge the cell. At the same time, it will reduce the charge-discharge characteristics and safety characteristics, this will lead to product heat and leakage.
- Store batteries out of reach of children so that they are not accidentally swallowed.
- If younger children use the Cell, their guardians should explain the proper handling.
- Before using the Cell, be sure to read the user's manual and cautions on handling thoroughly.
- Batteries have life cycles. If the time that the Cell powers equipment becomes much shorter than usual, the Cell life is at an end. Replace the Cell with a new same one.
- When not using Cell for an extended period, remove it from the equipment and store in a place with low humidity and low temperature.
- While the Cell pack is charged, used and stored, keep it away from objects or materials with static electric charges.
- If the terminals of the Cell become dirty, wipe with a dry clothe before using the Cell.
- Storage the cells in storage temperature range as the specifications, After full discharged, we suggest that charging to 3.7~4.0V with no using for a long time.
- Do not exceed these ranges of the following temperature ranges:

Charge temperature range :  $0^{\circ}$ C to  $45^{\circ}$ C;

Discharge temperature range :  $-20^{\circ}$ C to  $60^{\circ}$ C.

Store less than 1 month  $:-20^{\circ}C$  to  $+60^{\circ}C$ 

Store less than 3 months  $:-20^{\circ}$ C to  $+45^{\circ}$ C

Store less than 1 year  $:-20^{\circ}$ C to  $+25^{\circ}$ C



Document Name	Document No.	Ver	Date	Page
LP652730 Specification	ZJQM-RD-SPC-2430	0.0	2014-4-9	7/6

# **!** Special Notice

Keep the cells in 50% charged state during long period storage. We recommend to charge the battery up to 50% of the total capacity every 3 months after receipt of the battery and maintain the voltage 3.7~4.0V. And store the battery in cool and dry place.